

# CHARGING HUB ECONOMIC AND COSTING TOOL (CHECT)



NOAH HORESH Argonne National Laboratory YAN (JOANN) ZHOU Argonne National Laboratory

## **AGENDA**

- CHECT Introduction
- CHECT Demo
- CHECT Resources



#### CHECT'S PURPOSE AND KEY FEATURES

## CHECT is for property owners, private companies, or utilities considering the installation of EV charging hubs.

- Uses a robust techno-economic analysis framework.
- Enables users to estimate charging costs (\$/kWh) at charging hubs. Users can:
  - Input custom inputs or use defaults (cited)
  - Develop scenarios to evaluate
- Performs sensitivity analysis, ownership model comparisons, and state comparisons.
- Includes a clear, detailed README document describing each table.



#### CHECT OVERVIEW

- Based in Microsoft Excel
- Estimates the Levelized Cost of Charging (\$/kWh)
  - Discounted cashflow rate-of-return analysis
  - Price of charging for a <u>Net Present Value of zero</u>
- Multiple scenario options
  - Multi-Unit Dwelling or Public
  - Ownership model
    - Residential, utility, or private company
  - Number of chargers
    - Level 1, Level 2, and/or DCFC
  - Charging schedule
  - Residential and commercial utility rates in 50 states



### COLOR SCHEME FOR CELLS IN CHECT

Table Header

Blue cells are for table headers

Yellow cells are key assumptions that users can change with their data. Filling in a blank yellow cell will override the defaults used in the calculation with its value. Return to blank to get defaults.

Drop Down

Green cells are key options that users will select from a drop-down menu.

Calculations

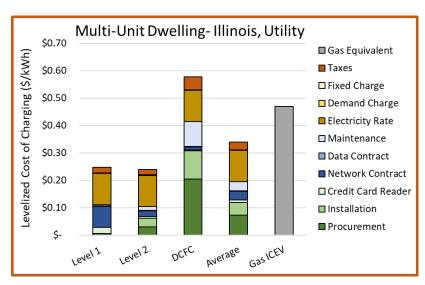
Clear cells are for calculations and secondary assumptions. These cells are recommended not to be changed.

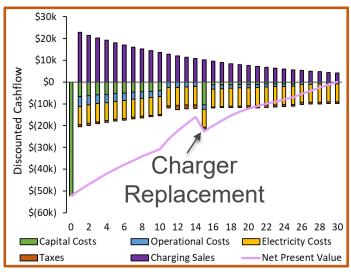
Error

Red cells display that the cell value needs to be updated.

### LEVELIZED COST OF CHARGING

- Solves for the <u>levelized cost of charging</u> of the hub
  - Based on scenario selections
- Break out cost for each charger type







## **COMPARISON OF OWNERSHIP MODELS**

Compares charging cost for multiple ownership models

Applicable utility rate\*

Residential: Residential & Utility

Commercial: Private Company

Network and Data Contracts\*

Yes: Utility and Private Company

No: Residential

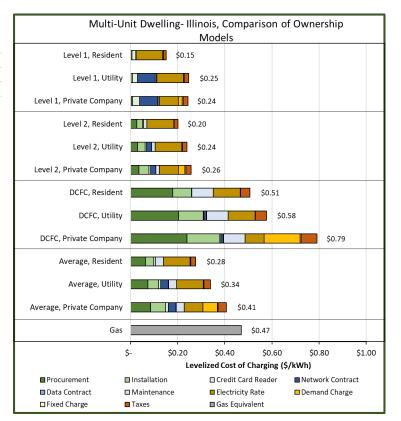
Internal rate of return\*

3%: Residential

6%: Utility

10%: Private Company

\*Can be <u>adjusted</u> in CHECT





Model Comparisons

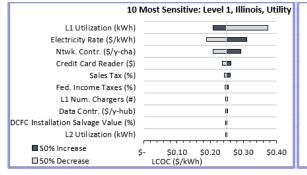
for Location (<1 sec)

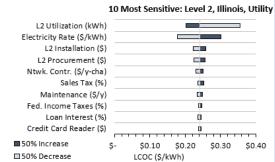
#### **SENSITIVITY ANALYSIS**

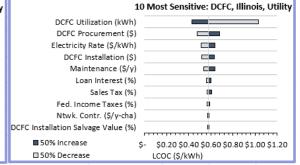
- Runs sensitivity analysis for all 45 inputs
  - Determine the most sensitive inputs of the selected scenario
- Reports 10 most sensitive inputs
  - Broken out for Level 1, Level 2, and DCFC
  - Updates charts

Update Sensitivity
Analysis of Selected
Scenario (<1 min)

Economic Scenario Controller	
Charging Hub Type	Multi-Unit Dwelling
Service Location/Electricity Rate	Illinois
Analysis Period (years)	30
Ownership Model	Utility
Buy Credit Card Reader	Yes
Default Costs	Mean
Year of Analysis (PPI Dependent)	2022
Adjust Nominal Utility Rates to Analysis Year	Yes
Gasoline ICEV Comparison	Passenger Car
Custom Gasoline Cost (\$/gallon)	
Custom BEV Fuel Economy (MPGGE)	
Custom Gasoline ICEV Fuel Economy (MPGGE)	
Sensitivity Analysis Change (+/-)	50%





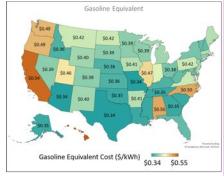


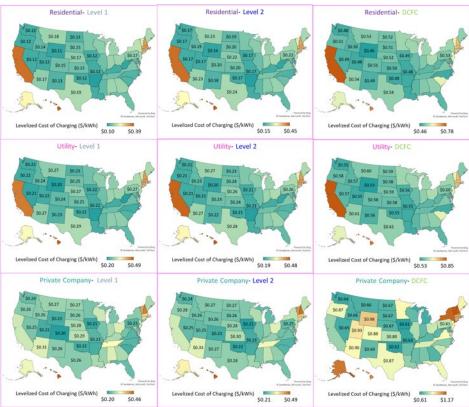


## **COMPARISON BY STATE**

- Can compare results of multiple states for selected scenario
  - Runs for all ownership models

Update State
Comparisons (<1 min)







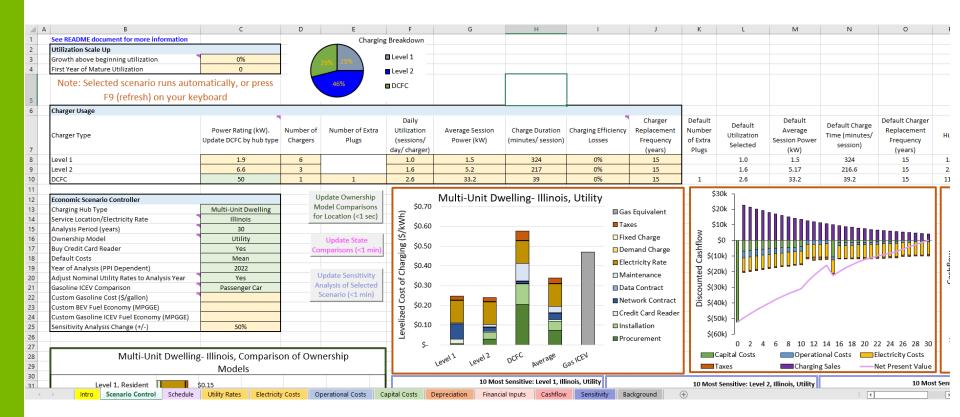
#### **SCENARIO CONTROLLER**

- Charging hub type
  - Multi-unit dwelling or public
- Service location or custom
- Analysis period (1-30 years)
- Ownership model
- Credit card reader
- Year of analysis (2011-2022)
  - Scale costs to year
- Compare BEV charging costs to gasoline ICEV fueling costs
  - Fuel economies and fuel price

Economic Scenario Controller	
Charging Hub Type	Multi-Unit Dwelling
Service Location/Electricity Rate	Illinois
Analysis Period (years)	30
Ownership Model	Utility
Buy Credit Card Reader	Yes
Default Costs	Mean
Year of Analysis (PPI Dependent)	2022
Adjust Nominal Utility Rates to Analysis Year	Yes
Gasoline ICEV Comparison	Passenger Car
Custom Gasoline Cost (\$/gallon)	
Custom BEV Fuel Economy (MPGGE)	
Custom Gasoline ICEV Fuel Economy (MPGGE)	
Sensitivity Analysis Change (+/-)	50%



## SNAPSHOT OF SCENARIO CONTROL SHEET





#### CAPITAL COSTS

- Can enter custom costs or use default costs
  - Defaults <u>differ</u> for Multi-Unit Dwelling and Public
- Capital costs include:
  - Procurement, the cost to acquire & replace the chargers
  - Installation, the make-ready costs of the site and installation costs of the chargers
    - Varies highly by site and <u>should use</u> custom value
  - Credit card reader, the device used to collect payment from users at each station

Charger Procurement Cost \$ 71 Installation Cost \$ 196 Number of Chargers 6 Total Charger Procurement Cost \$ 426 Total Charger Installation Cost \$ 1,176  Level 2 Charger Procurement Cost \$ 3,161 Installation Cost \$ 3,161 Installation Cost \$ 4,890 Number of Chargers 3 Total Charger Procurement Cost \$ 9,483 Total Charger Procurement Cost \$ 14,670  DCFC Charger Procurement Cost \$ 37,219 Installation Cost \$ 37,219 Installation Cost \$ 29,317 Number of Chargers 1 Cable Cost \$ 3,335 Number of Chargers 1 Cost \$ 40,554 Total Charger Installation Cost \$ 29,317  Credit Carger Installation Cost \$ 29,317  Credit Carger Installation Cost \$ 40,554 Total Charger Installation Cost \$ 29,317  Credit Card Reader Reader Cost Each \$ 884 Level 1 Reader Cost \$ 5,304 Level 2 Reader Cost \$ 2,652 DCFC Reader Cost \$ 2,652 DCFC Reader Cost \$ 884	Capital Total	\$1	04,466	
Charger Procurement Cost \$ 71 Installation Cost \$ 196 Number of Chargers 6 Total Charger Procurement Cost \$ 426 Total Charger Installation Cost \$ 1,176  Level 2 Charger Procurement Cost \$ 3,161 Installation Cost \$ 3,161 Installation Cost \$ 4,890 Number of Chargers 3 Total Charger Procurement Cost \$ 9,483 Total Charger Procurement Cost \$ 14,670  DCFC Charger Procurement Cost \$ 37,219 Installation Cost \$ 37,219 Installation Cost \$ 29,317 Number of Chargers 1 Cable Cost \$ 3,335 Number of Chargers 1 Cost \$ 40,554 Total Charger Installation Cost \$ 29,317  Credit Carger Installation Cost \$ 29,317  Credit Carger Installation Cost \$ 40,554 Total Charger Installation Cost \$ 29,317  Credit Card Reader Reader Cost Each \$ 884 Level 1 Reader Cost \$ 5,304 Level 2 Reader Cost \$ 2,652 DCFC Reader Cost \$ 2,652 DCFC Reader Cost \$ 884				
Installation Cost \$ 196  Number of Chargers 6  Total Charger Procurement Cost \$ 426  Total Charger Installation Cost \$ 1,176  Level 2  Charger Procurement Cost \$ 3,161 Installation Cost \$ 4,890  Number of Chargers 3  Total Charger Procurement Cost \$ 9,483  Total Charger Procurement Cost \$ 14,670  DCFC  Charger Procurement Cost \$ 37,219 Installation Cost \$ 37,219 Installation Cost \$ 29,317  Number of Chargers 1  Cable Cost \$ 3,335  Number of Extra Cables 1  Total Charger Procurement Cost \$ 29,317  Total Charger Procurement Cost \$ 3,335  Number of Extra Cables 1  Total Charger Procurement Cost \$ 40,554  Total Charger Installation Cost \$ 29,317  Credit Card Reader  Reader Cost Each \$ 884  Level 1 Reader Cost \$ 5,304  Level 2 Reader Cost \$ 2,652  DCFC Reader Cost \$ 484	Level 1	M	lodeled	Custom
Number of Chargers 6 Total Charger Procurement Cost \$ 426 Total Charger Installation Cost \$ 1,176  Level 2  Charger Procurement Cost \$ 3,161 Installation Cost \$ 4,890 Number of Chargers 3 Total Charger Procurement Cost \$ 9,483 Total Charger Procurement Cost \$ 14,670  DCFC  Charger Procurement Cost \$ 37,219 Installation Cost \$ 37,219 Installation Cost \$ 29,317  Number of Chargers 1 Cable Cost \$ 3,335 Number of Chargers 1 Cable Cost \$ 3,335  Number of Extra Cables 1 Total Charger Procurement Cost \$ 29,317  Credit Card Reader  Reader Cost \$ 884 Level 1 Reader Cost \$ 5,304 Level 2 Reader Cost \$ 2,652 DCFC Reader Cost \$ 884	Charger Procurement Cost	\$	71	
Total Charger Procurement Cost   \$ 426	Installation Cost	\$	196	
Total Charger Installation Cost   \$ 1,176	Number of Chargers		6	
Charger Procurement Cost	Total Charger Procurement Cost	\$	426	
State	Total Charger Installation Cost	\$	1,176	
Installation Cost	Level 2			
Number of Chargers 3 Total Charger Procurement Cost \$ 9,483 Total Charger Installation Cost \$ 14,670   DCFC  Charger Procurement Cost \$ 37,219 Installation Cost \$ 29,317  Number of Chargers 1 Cable Cost \$ 3,335  Number of Extra Cables 1 Total Charger Procurement Cost \$ 40,554  Total Charger Installation Cost \$ 29,317  Credit Card Reader  Reader Cost Each \$ 884 Level 1 Reader Cost \$ 2,652 DCFC Reader Cost \$ 2652  DCFC Reader Cost \$ 884	Charger Procurement Cost	\$	3,161	
Total Charger Procurement Cost   9,483	Installation Cost	\$	4,890	
Total Charger Installation Cost   \$ 14,670	Number of Chargers		3	
DCFC   Charger Procurement Cost   \$ 37,219   Installation Cost   \$ 29,317   Number of Chargers   1 Cable Cost   \$ 3,335   Number of Extra Cables   1   Total Charger Procurement Cost   \$ 40,554   Total Charger Installation Cost   \$ 29,317   Credit Card Reader   Reader Cost Each   \$ 884   Level 1 Reader Cost   \$ 5,304   Level 2 Reader Cost   \$ 2,652   DCFC Reader Cost   \$ 884   Cost Cost Cost Cost Cost   \$ 884   Cost Cost Cost Cost Cost Cost Cost Cost	Total Charger Procurement Cost	\$	9,483	
State	Total Charger Installation Cost	\$	14,670	
Installation Cost \$ 29,317   Cable Cost \$ 1   Cable Cost \$ 3,335   Cable Cost \$ 3,335   Cable Cost \$ 3,335   Cable Cost \$ 1   Cotal Charger Procurement Cost \$ 40,554   Cotal Charger Installation Cost \$ 29,317   Cable Cost Cable Cost Cost Cost Cost Cost Cost Cost Cost	DCFC			
Number of Chargers 1 Cable Cost \$ 3,335 Number of Extra Cables 1 Total Charger Procurement Cost \$ 40,554 Total Charger Installation Cost \$ 29,317  Credit Card Reader Reader Cost Each \$ 884 Level 1 Reader Cost \$ 5,304 Level 2 Reader Cost \$ 2,652 DCFC Reader Cost \$ 884	Charger Procurement Cost	\$	37,219	
Cable Cost \$ 3,335	Installation Cost	\$	29,317	
Number of Extra Cables 1 Total Charger Procurement Cost \$ 40,554 Total Charger Installation Cost \$ 29,317  Credit Card Reader Reader Cost Each \$ 884 Level 1 Reader Cost \$ 5,304 Level 2 Reader Cost \$ 2,652 DCFC Reader Cost \$ 884	Number of Chargers		1	
Total Charger Procurement Cost	Cable Cost	\$	3,335	
Credit Card Reader	Number of Extra Cables		1	
Credit Card Reader	Total Charger Procurement Cost	\$	40,554	
Reader Cost Each         \$ 884           Level 1 Reader Cost         \$ 5,304           Level 2 Reader Cost         \$ 2,652           DCFC Reader Cost         \$ 884	Total Charger Installation Cost	\$	29,317	
Reader Cost Each         \$ 884           Level 1 Reader Cost         \$ 5,304           Level 2 Reader Cost         \$ 2,652           DCFC Reader Cost         \$ 884				
Level 1 Reader Cost         \$ 5,304           Level 2 Reader Cost         \$ 2,652           DCFC Reader Cost         \$ 884	Credit Card Reader			
Level 2 Reader Cost         \$ 2,652           DCFC Reader Cost         \$ 884	Reader Cost Each		884	
DCFC Reader Cost \$ 884	Level 1 Reader Cost		5,304	
	Level 2 Reader Cost		2,652	
Total Reader Cost \$ 8,840	DCFC Reader Cost		884	
	Total Reader Cost	\$	8,840	



#### **OPERATIONAL COSTS**

- Data contracts,\* which provide internet capabilities to the charging hub.
- Network contracts,\* which collect usage data and enable smart charging.
- Maintenance, cost of warranty or maintenance of the chargers

\*Not applicable to residential charging hubs

Operational Total	\$	4,792								
Network Contracts	M	odeled	Custom	Min		Mean	Max	CPI Year	CPI	Ref
Network Contracts (each)	\$	227		\$ 202	\$	227	\$ 253	2019	1.01	[1]
Level 1- Network Contracts	\$	1,362								
Level 2- Network Contracts	\$	681								
DCFC- Network Contracts	\$	227								
Data Contracts										
Data Contracts (each)	\$	164		\$ 8.	\$	164	\$ 242	2019	1.01	[1]
Level 1- Network Contracts	\$	98								
Level 2- Network Contracts	\$	49								
DCFC- Network Contracts	\$	16								
Maintenance										
Annual Maintenance Cost (% of Charger Cost)		5%		1	6	5%	10%			[4],[10]
Level 1- Maintenance Cost	\$	24		\$ -	\$	4	\$ 36			
Level 2- Maintenance Cost	\$	474		\$ 25	\$	158	\$ 344			
DCFC- Maintenance Cost	\$	1,861		\$ 26	\$	1,861	\$ 4,776			



#### **ELECTRICITY COSTS**

Computed Rate Name	Commonwealth Edison Co: BES - Residential Without Electric Space Heat Delivery Class (Flat)					
Computed Rate Row (1-235)	175					175
	L	evel 1		Level 2		DCFC
Electricity Rate	\$	2,025	\$	3,761	\$	2,337
Demand Charge	\$	-	\$	-	\$	-
Fixed Charge	\$	42	\$	77	\$	48

- Broken out by:
  - Electricity rate (\$/kWh), which is scaled by the energy sold.
  - Demand charge (\$/kW-month), which is scaled by the maximum 15-minute demand of the station each month.
  - Fixed charge (\$/site-month), the metering fee of the site.
- Automatically selects appropriate rate such that it:
  - 1. matches the selected <u>service location</u>;
  - matches the <u>schedule type</u> for the ownership model: Residential or Commercial;
  - 3. is within the <u>power demand</u> limit range; and
  - 4. is a rate specifically for <u>electric vehicles</u> OR has the <u>lowest electricity</u> cost among other applicable rate options.



#### **CHARGER UTILIZATION**

Utilization changes over time

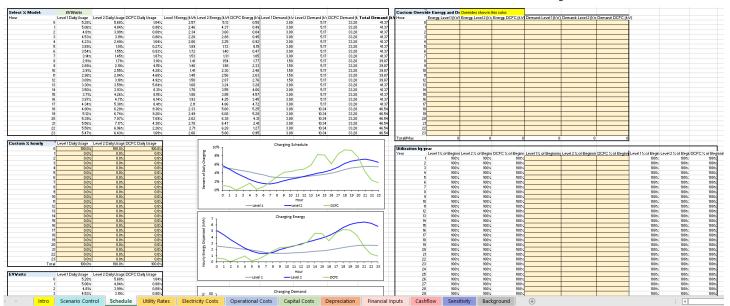
Utilization Scale Up	
Growth above beginning utilization	0%
First Year of Mature Utilization	0

- Add in custom values or use defaults to determine utilization and design of station
  - Number of chargers
  - Power level of chargers (DCFC: 50, 150, 350 kW)
  - Charging session frequency and parameters
  - Charger life

Charger Usage								
Charger Type	Power Rating (kW). Update DCFC by hub type	Number of Chargers	Number of Extra Plugs	Daily Utilization (sessions/	Average Session Power (kW)	Charge Duration (minutes/ session)	Charging Efficiency Losses	Charger Replacement Frequency
	,,,,,,,,,,,,,,,,,,,,,,,,,,,,,,,,,,,,,,,			day/ charger)	(,	(,		(years)
Level 1	1.9	6		1.0	1.5	324	0%	15
Level 2	6.6	3		1.6	5.2	217	0%	15
DCFC	50	1	1	2.6	33.2	39	0%	15

#### **CHARGING SCHEDULE**

- Add in custom schedule or use default
  - Can add in specific kWh and kW values to override
- Can scale utilization to be different for each year



## FINANCIAL INPUTS

#### Loan parameters

- Investor equity
- Loan interest
- Loan term

#### Taxes

- Sales tax
- State income rate
- Federal income rate
- Income tax paid is adjusted for taxable income through MACRS depreciation schedules
- Criteria for each ownership model

Economic Assumptions	User Input		Custom	Default
Initial Capital Investment	\$	104,466		
Initial Equity		50%		50%
Initial Investor Capital Investment	\$	52,233		
Initial Loan Interest		6%		6%
Initial Loan Term (years)		10		10
Initial Annual Loan Payment	\$	7,097		
Replacement Equity		50%		50%
Replacement Loan Interest		6%		6%
Replacement Loan Term (years)		10		10
Internal Rate of Return		6%		6%
State Taxes		6%		6%
Federal Taxes		21%		21%
Total Tax Rate		25.7%		
Sales Tax		4.5%		4.5%
Inflation		2.3%		2.30%

Variables by Ownership Model			
Ownership Model	Internal Rate of Return	Data & Network Contract s (1= yes, 0= no)	Rate Type
Private Company	10%	1	Commercial
Utility	6%	1	Residential
Resident	3%	0	Residential



#### **DEMO**

#### Scenario Control

- 10 Level-2 chargers
- Utilization scale up of 100% over 10 years
- Location of Illinois
- Analysis period of 15 years

#### Financial inputs:

- Property manager has 12% internal rate of return (IRR)
- State taxes of 9.5%
- Sales tax of 8.8%
- Equity of 20%

#### Capital cost

- Installation cost of \$5,000/charger
- Procurement cost of \$2,500/charger

#### Custom utility rate

- Electricity rate: \$0.30/kWh on-peak, \$0.10/kWh off-peak
- Override schedule with specific demand values



## **THANK YOU!**

Noah Horesh: nhoresh@anl.gov Yan (Joann) Zhou: yzhou@anl.gov



Journal of Cleaner Production

Volume 383, 10 January 2023, 135551



Home charging for all: Techno-economic and life cycle assessment of multi-unit dwelling electric vehicle charging hubs

Noah Horesh a, b, Yan Zhou a 🖰 🖾, Jason Quinn b



https://doi.org/10.1016/j.jclepro.2022.135551



Argonne provides tools and capabilities for EV charging hub owners and operators and fleets.

https://www.anl.gov/esia/decision-support-forev-charging-cost-analysis



